

TRIMLESS

A35212-	•	-	-	-	-	-
base number	Color	Finishes	Finishes	Finishes	Ceiling	Reflector

- 1.To build a product code in our configurator select the specify button on the base model # product page
- 2. To build a manual product code on this datasheet choose from the options listed below in blue font and add the suffix to the base model #

GENERAL

Series: Bioniq	
Subseries: Bioniq Square Adjustable Comfort	
Brand: Prolicht	
Division: Architectural	
Mounting Type: Trimless	
Mounting Location: Ceiling	
Subcatagony Downlight	

ous category, sommight
PHYSICAL
Shape: Square
Length (mm): 106
Length (in): 4 ³ / ₁₆
Width (mm): 106
Width (in): 4 ³ / ₁₆
Height (mm): 134
Height (in): 5 1/4
Ceiling Thickness (mm): 10 / 12.5 / 15 / 25
Ceiling Thickness (in): 3/8 or 1/2 or 9/16 or 1
Min. Pacassing Donth (mm): 150

Min. Recessing Depth (mm): 150
Min. Recessing Depth (in): 5 1/8

Light Distribution: Adjustable / Downlight

Weight (kg): 0.655

Weight (lbs): 1.44

Fixture Finish: SSR/BKV/CWI/CRY/HAB/LAG/UFT/ITA/RUA/RUR/ MIC/FTG/MYG/TWT/LOD/PUS/FRO/FUP/KIA/POP/BLS/SPG/ MEY/GOH/GUM/CHC/COM/ABZ/JAG/OBR/MOS/ROR

Fixture Material: Aluminum Die Cast

Cut-out Measurements: 120mm / 4 3/4" x 120mm / 4 3/4"

Upon Request: Unique Ceiling Thickness

ELECTRICAL

Lamp Type: LED (Zhaga Standard)

Input Wattage (W): 15.5

Total Output Wattage (W): 14.5

Dimming: Tri-Mode (Non-Dimming and Phase Dimming (120Vac only)

and 0-10V Dimming)

Driver Included: No

Driver Location: Recessed Housing

Driver Type: Constant Current - Universal

Driver Class: Class 2

Housing: See components

Input Voltage (V): 120 - 277

Constant Current (MA): 500

LED

Number of LEDs: 1

Color Temperature (°K): 2700 / 3000 / 3500 / 4000

Max. Delivered Lumen (lm): 940 / 980 / 1029 / 1050

Nominal Lumen (lm): 1386 / 1438 / 1511 / 1542

CRI: >90 CRI

Efficiency (%): 87.9 / 88.4 / 87.9

Lamp Life (hrs): 50000

Upon Request: RGB-W Tunable White Special Color Temperature Special LED

OPTICAL

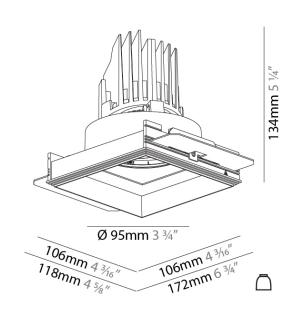
Reflector°: 20 / 40 / 60

Adjustability: Rotational 355°; Tilt 30°

Upon Request: Special Beam Angles

TYPE SPECIFIER

QUANTITY DATE







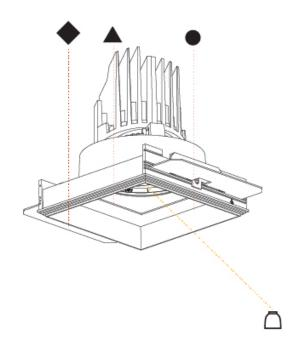
Page 1/10



TRIMLESS

A35212-

ROJECT	
YPE	
PECIFIER	
UANTITY	
ATE	







TRIMLESS

A35215						
base number	LED	Color	Finishes	Finishes	Finishes	Ceiling
	Dimming	Temperature	(Diamond)	(Triangle)	(Circle)	Thickness

- 1.To build a product code in our configurator select the specify button on the base model # product page
- 2. To build a manual product code on this datasheet choose from the options listed below in blue font and add the suffix to the base model #

GENERAL Sprips: Bionio

Series, biority	
Subseries: Bioniq Square Adjustable Comfort	
Brand: Prolicht	
Division: Architectural	
Mounting Type: Trimless	
Mounting Location: Ceiling	
Subcategory: Downlight	

PHYSICAL	
Shape: Square	
Length (mm): 106	
Length (in): 4 ³ / ₁₆	
Width (mm): 106	
Width (in): 4 ³ / ₁₆	
Height (mm): 134	
Height (in): 5 1/4	
Ceiling Thickness (mm): 10 / 12.5 / 15 / 25	
Ceiling Thickness (in): 3/8 or 1/2 or 9/16 or 1	

Min. Recessing Depth (mm): 150

Min. Recessing Depth (in): 5 1/8

Light Distribution: Adjustable / Downlight

Weight (kg): 0.655

Weight (lbs): 1.44

Fixture Finish: SSR / BKV / CWI / CRY / HAB / LAG / UFT / ITA / RUA / RUR / MIC / FTG / MYG / TWT / LOD / PUS / FRO / FUP / KIA / POP / BLS / SPG / MEY / GOH / GUM / CHC / COM / ABZ / JAG / OBR / MOS / ROR

Fixture Material: Aluminum Die Cast

Cut-out Measurements: 120mm / 4 3/4" x 120mm / 4 3/4"

Upon Request: Unique Ceiling Thickness

ELECTRICAL

Lamp Type: LED (Zhaga Standard)

Input Wattage (W): 13.2 / 16.5

Total Output Wattage (W): 12.1 / 14.7

Dimming: Tri-Mode (Non-Dimming and Phase Dimming (120Vac only) and 0-10V Dimming)

Driver Included: No

Driver Location: Recessed Housing

Driver Type: Constant Current - Universal

Driver Class: Class 2

Housing: See components

Input Voltage (V): 120 - 277

Constant Current (MA): 350

LED

Number of LEDs: 1

Color Temperature (°K): 2700 / 3000 / 3500 / 4000

Max. Delivered Lumen (lm): 850 / 950 / 1019 / 1040

Nominal Lumen (lm): 960 / 1070 / 1156 / 1180

CRI: >90 CRI

Efficiency (%): 88.5

Lamp Life (hrs): 50000

Upon Request: RGB-W Tunable White Special Color Temperature Special LED

OPTICAL

Reflector°: 10

Adjustability: Rotational 355°; Tilt 30°

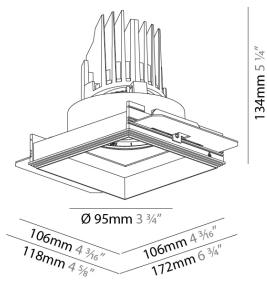
Upon Request: Special Beam Angles

₹ዶዋተ፣ቡ ፍታ **ኤክስ**ታር ድድሞ የተመረጃ ተመሰለት የተመሰለት የተመሰለት





PROJECT







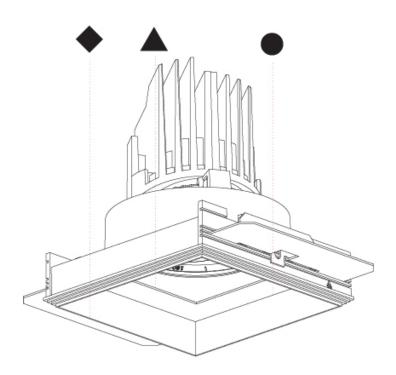
Page 3/10



TRIMLESS

A35215-

PROJECT	
ТҮРЕ	
SPECIFIER	
QUANTITY	_
DATE	







A37884	-		-	-	-
base number	LED	Color	Finishes (Diamond)	Finishes	Ceiling

- 1.To build a product code in our configurator select the specify button on the base model # product page
- 2. To build a manual product code on this datasheet choose from the options listed below in blue font and add the suffix to the base model #

GENERAL
Series: Bioniq
Subseries: Bioniq Square Adjustable
Brand: Prolicht
Division: Architectural
Mounting Type: Trimless
Mounting Location: Ceiling
Subcategory: Downlight

Mounting Type: Trimless
Mounting Location: Ceiling
Subcategory: Downlight
PHYSICAL
Shape: Square
Diameter (mm): 95
Diameter (in): 3 ³ / ₄
Length (mm): 106
Length (in): 4 ³ / ₁₆
Width (mm): 106
Width (in): 4 ³ / ₁₆
Height (mm): 134
Height (in): 5 1/4
Ceiling Thickness (mm): 10 / 12.5 / 15 / 25
Ceiling Thickness (in): 3/8 or 1/2 or 9/16 or 1
Min. Recessing Depth (mm): 150
Min. Recessing Depth (in): 5 1/8
Light Distribution: Adjustable / Downlight
Weight (kg): 0.657
Weight (lbs): 1.45
Fixture Finish: SSR / BKV / CWI / CRY / HAB / LAG / UFT / ITA / RUA / RUR /

MIC/FTG/MYG/TWT/LOD/PUS/FRO/FUP/KIA/POP/BLS/SPG/ MEY/GOH/GUM/CHC/COM/ABZ/JAG/OBR/MOS/ROR

Fixture Material: Aluminum Die Cast Cut-out Measurements: 120mm / 4 3/4" x 120mm / 4 3/4"

Upon Request: Unique Ceiling Thickness

Lamp Type: LED (Zhaga Standard) Input Wattage (W): 13.2 (2700K) / 16.5 Total Output Wattage (W): 12 (2700K) / 15 Dimming: Tri-Mode (Non-Dimming and Phase Dimming (120Vac only) and 0-10V Dimming)

Driver Included: No

Driver Location: Recessed Housing

Driver Type: Constant Current - Universal

Driver Class: Class 2

Housing: See components

Input Voltage (V): 120 - 277

Constant Current (MA): 350

LED

Number of LEDs: 1

Color Temperature (°K): 2700 / 3000 / 3500 / 4000

Max. Delivered Lumen (lm): 850 / 950 / 1019 / 1040

Nominal Lumen (lm): 960 / 1070 / 1156 / 1180

CRI: >90 CRI

Efficiency (%): 88.5

Lamp Life (hrs): 50000

Upon Request: RGB-W Tunable White Special Color Temperature

Special LED

OPTICAL

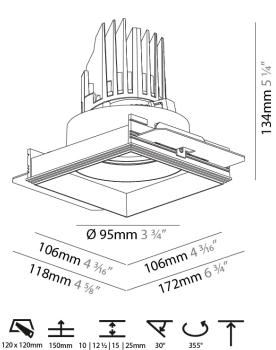
Reflector°: 10

Adjustability: Rotational 355°; Tilt 30°

Upon Request: Special Beam Angles

PROJECT TYPE SPECIFIER QUANTITY DATE







Page 5/10



A37884-

PROJECT	
ТҮРЕ	
SPECIFIER	
QUANTITY	
DATE	







A37887-	=	-
---------	---	---

Temperature (Diamond) (Triangle) Options

- 1.To build a product code in our configurator select the specify button on the base model # product page
- 2. To build a manual product code on this datasheet choose from the options listed below in blue font and add the suffix to the base model #

GENERAL
Series: Bioniq
Subseries: Bioniq Square Adjustable
Brand: Prolicht
Division: Architectural
Mounting Type: Trimless
Mounting Location: Ceiling
Subcategory: Downlight
DUVCICAL

Mounting Location: Ceiling Subcategory: Downlight PHYSICAL Shape: Square Diameter (mm): 95 Diameter (in): 3 ³ / ₄ Length (mm): 106 Length (in): 4 ³ / ₁₆ Width (mm): 106 Width (in): 4 ³ / ₁₆ Height (mm): 134 Height (in): 5 ¹ / ₄ Ceiling Thickness (mm): 10 / 12.5 / 15 / 25 Ceiling Thickness (in): 3/8 or 1/2 or 9/16 or 1 Min. Recessing Depth (imn): 150 Min. Recessing Depth (in): 5 ⁷ / ₈ Light Distributions Adjustable / Downlight	Mounting Type: Trimless
PHYSICAL Shape: Square Diameter (mm): 95 Diameter (in): 3 \(^{3}\)_{4} Length (mm): 106 Length (in): 4 \(^{3}\)_{16} Width (mm): 106 Width (in): 4 \(^{3}\)_{6} Height (mm): 134 Height (in): 5 \(^{1}\)_{4} Ceiling Thickness (mm): 10 / 12.5 / 15 / 25 Ceiling Thickness (in): 3/8 or 1/2 or 9/16 or 1 Min. Recessing Depth (mm): 150 Min. Recessing Depth (in): 5 \(^{7}\)_{8}	Mounting Location: Ceiling
Shape: Square Diameter (mm): 95 Diameter (in): 3 ³ / ₄ Length (mm): 106 Length (in): 4 ³ / ₁₆ Width (mm): 106 Width (in): 4 ³ / ₅ Height (mm): 134 Height (in): 5 ¹ / ₄ Ceiling Thickness (mm): 10 / 12.5 / 15 / 25 Ceiling Thickness (in): 3/8 or 1/2 or 9/16 or 1 Min. Recessing Depth (mm): 150 Min. Recessing Depth (in): 5 ⁷ / ₈	Subcategory: Downlight
Diameter (mm): 95 Diameter (in): 3 $\frac{3}{4}$ Length (mm): 106 Length (in): 4 $\frac{3}{16}$ Width (mm): 106 Width (in): 4 $\frac{3}{16}$ Height (mn): 134 Height (in): 5 $\frac{1}{4}$ Ceiling Thickness (mm): 10 / 12.5 / 15 / 25 Ceiling Thickness (in): 3/8 or 1/2 or 9/16 or 1 Min. Recessing Depth (mm): 150 Min. Recessing Depth (in): 5 $\frac{7}{8}$	PHYSICAL
Diameter (in): $3\frac{3}{4}$ Length (mm): 106 Length (in): $4\frac{3}{16}$ Width (mm): 106 Width (in): $4\frac{3}{16}$ Height (mm): 134 Height (in): $5\frac{1}{4}$ Ceiling Thickness (mm): $10 / 12.5 / 15 / 25$ Ceiling Thickness (in): $3/8$ or $1/2$ or $9/16$ or 1 Min. Recessing Depth (mm): 150 Min. Recessing Depth (in): $5\frac{7}{8}$	Shape: Square
Length (mm): 106 Length (in): $4\frac{3}{1_{16}}$ Width (mm): 106 Width (in): $4\frac{3}{1_{16}}$ Height (mm): 134 Height (in): $5\frac{5}{4}$ Ceiling Thickness (mm): $10 / 12.5 / 15 / 25$ Ceiling Thickness (in): $3/8$ or $1/2$ or $9/16$ or 1 Min. Recessing Depth (mm): 150 Min. Recessing Depth (in): $5\frac{7}{8}$	Diameter (mm): 95
Length (in): $4\frac{3}{1_{16}}$ Width (mm): 106 Width (in): $4\frac{3}{1_{16}}$ Height (mm): 134 Height (in): $5\frac{1}{1_4}$ Ceiling Thickness (mm): $10 / 12.5 / 15 / 25$ Ceiling Thickness (in): $3/8$ or $1/2$ or $9/16$ or 1 Min. Recessing Depth (mm): 150 Min. Recessing Depth (in): $5\frac{7}{8}$	Diameter (in): 3 ³ / ₄
Width (mm): 106 Width (in): $4\frac{3}{16}$ Height (mm): 134 Height (in): $5\frac{1}{4}$ Ceilling Thickness (mm): $10 / 12.5 / 15 / 25$ Ceilling Thickness (in): $3/8$ or $1/2$ or $9/16$ or 1 Min. Recessing Depth (mm): 150 Min. Recessing Depth (in): $5\frac{7}{8}$	Length (mm): 106
Width (in): $4\frac{3}{16}$ Height (mm): 134 Height (in): $5\frac{1}{4}$ Ceiling Thickness (mm): $10/12.5/15/25$ Ceiling Thickness (in): $3/8$ or $1/2$ or $9/16$ or 1 Min. Recessing Depth (mm): 150 Min. Recessing Depth (in): $5\frac{7}{8}$	Length (in): $4\frac{3}{16}$
Height (mm): 134 Height (in): $5\frac{1}{4}$ Ceiling Thickness (mm): $10 / 12.5 / 15 / 25$ Ceiling Thickness (in): $3/8$ or $1/2$ or $9/16$ or 1 Min. Recessing Depth (mm): 150 Min. Recessing Depth (in): $5\frac{1}{8}$	Width (mm): 106
Height (in): 5 ½ Ceiling Thickness (mm): 10 / 12.5 / 15 / 25 Ceiling Thickness (in): 3/8 or 1/2 or 9/16 or 1 Min. Recessing Depth (mm): 150 Min. Recessing Depth (in): 5 ½	Width (in): 4 ³ / ₁₆
Ceiling Thickness (mm): $10 / 12.5 / 15 / 25$ Ceiling Thickness (in): $3/8$ or $1/2$ or $9/16$ or 1 Min. Recessing Depth (mm): 150 Min. Recessing Depth (in): $5\frac{7}{8}$	Height (mm): 134
Ceiling Thickness (in): 3/8 or 1/2 or 9/16 or 1 Min. Recessing Depth (mm): 150 Min. Recessing Depth (in): 5 ½	Height (in): 5 1/4
Min. Recessing Depth (mm): 150 Min. Recessing Depth (in): 5 7 / $_{8}$	Ceiling Thickness (mm): 10 / 12.5 / 15 / 25
Min. Recessing Depth (in): 5 1/2	Ceiling Thickness (in): 3/8 or 1/2 or 9/16 or 1
	Min. Recessing Depth (mm): 150
Light Distribution: Adjustable / Downlight	Min. Recessing Depth (in): 5 1/8
Light Distribution. Adjustable / Downlight	Light Distribution: Adjustable / Downlight
Weight (kg): 0.655	Weight (kg): 0.655
Weight (lbs): 1.44	Weight (lbs): 1.44

Fixture Finish: SSR / BKV / CWI / CRY / HAB / LAG / UFT / ITA / RUA / RUR / MIC/FTG/MYG/TWT/LOD/PUS/FRO/FUP/KIA/POP/BLS/SPG/ MEY/GOH/GUM/CHC/COM/ABZ/JAG/OBR/MOS/ROR

Fixture Material: Aluminum Die Cast

Cut-out Measurements: 120mm / 4 3/4" x 120mm / 4 3/4"

Upon Request: Unique Ceiling Thickness

ELECTRICAL

Lamp Type: LED (Zhaga Standard)
Input Wattage (W): 16.5
Total Output Wattage (W): 14.5
Dimming: Tri Mode (Non-Dimming and Phase Dimming (120Vac only)

and 0-10V Dimming)

Driver Included: No

Driver Location: Recessed Housing

Driver Type: Constant Current - Universal

Driver Class: Class 2

Housing: See components

Input Voltage (V): 120 - 277

Constant Current (MA): 500

LED

Number of LEDs: 1

Color Temperature (°K): 2700 / 3000 / 3500 / 4000

Max. Delivered Lumen (lm): 940 / 980 / 1029 / 1050

Nominal Lumen (lm): 1386 / 1438 / 1511 / 1542

CRI: >90 CRI

Efficiency (%): 87.9 / 88.4 / 87.9

Lamp Life (hrs): 50000

Upon Request: RGB-W Tunable White Special Color Temperature

Special LED

OPTICAL

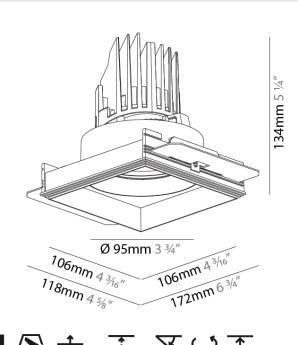
Reflector°: 20 / 40 / 60

Adjustability: Rotational 355°; Tilt 30°

Upon Request: Special Beam Angles

PROJECT TYPE SPECIFIER

QUANTITY DATE





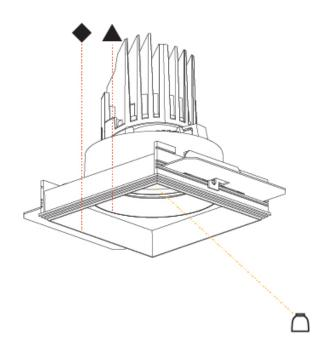
120 x 120mm 150mm 10 | 12 1/2 | 15 | 25mm 30°

Page	7	/10



A37887-

ROJECT	
YPE	_
PECIFIER	_
UANTITY	_
ATE	_
·	_







BIONIQ

PROJECT	
ТҮРЕ	
SPECIFIER	
QUANTITY	
DATE	

Fixture Finish



Digital: Not all screens are calibrated the same, and therefore, colors will appear differently betwee Physical: When texture is involved, there will be variations in color, character and tone within a pro



and between product families.



BIONIQ

LEGEND

100				-	1 1 1 5 1 1 1 1 1 1 1 1 1 1 1 1 1 1 1 1
<u></u>	floor-mounted	¥	pivotable	⊛	special LED (upon request) RGB, RGBW, tunable, gold+, meat+, art+, fashion+
7	wall and ceiling: recessed and surface mounted	C	rotating	0	warm dim / natural dimming LED
\uparrow	ceiling-mounted and wall-mounted	Œ	illuminate tilted	0	rechargeable battery powered
\rightarrow	wall-mounted	I	color of suspension cable	in the second	fixture with natural vivid LED (upon request)
Y	omni-directional light distribution	1	length of suspension cable	CRI	color rendering index
À	direct light distribution	Δ	reflector degree selection	℃	color temperature
X	direct/indirect light distribution	s s	super spot	(LM)	lumen (luminous flux)
Y	indirect light distribution	*	lens	₩	efficacy (lumens per watt)
	asymmetric light distribution	8	lens pack	UGR	Unified Glare Rating (UGR) range from 5-40
$\overline{\Lambda}$	aura light distribution	0	shine ring	*	marine grade (AISI 316 stainless steel)
R	round wall or ceiling cut-out	\odot	integrated shine ring with diffuser	30	walk on
\Box	square wall or ceiling cut-out		free individual colors 01-29	②	drive on
4	the supplied jig specifies the cutout dimensions	Ĉ	individual colors: 00 (free of charge), 01-25 (extra charge)	DSC	Dark Sky Compliance
□ ←,→	minimum distance (meters) lamp - object	♦	luminaire part to be colored (F1)	Ġ	Americans with Disabilities Act (less than 4" off the wall located between 27"-84" from floor)
$\hat{\pm}$	recessed depth		luminaire part to be colored (F2)		lamp protected against explosion
<u></u>	ceiling thickness in mm		luminaire part to be colored (F3)	4	blown glass using traditional methods by master glass blower
1	ceiling thickness selection		luminaire part to be colored (F4)	()	acoustic material
	dimmable DP (phase), DV (0-10V), DD (dali), DS (step-dim)	•	luminaire part to be colored (F5)		protection class I, protection insulation
	included or excluded LED driver/transformer/ control gear	•	color of 3-circuit adaptor		protection class II, protection insulation
8	separately switchable	\odot	indirect diffuser		ETL Certified to UL and CSA Standards
•	sensor	0	direct diffuser	շ (Մ) սո	UL Certified to UL and CSA Standards
	remote control	1	ball-proof (upon request)	(II)	CSA Certified to UL and CSA Standards
9	available upon request	O	accessory	Z	Certified for North American Standards

IP RATING

IP20	protected against ingress of solid bodies greater than 12.5mm (finger)
IP33	protected against ingress of solid bodies greater than 2.5mm protected against sprays of water up to 60 degrees from the vertical (rain)
IP40	protected against ingress of solid bodies greater than 1mm (wire) no protection against the ingress of moisture
IP43	protected against ingress of solid bodies greater than 1mm (wire) protected against sprays of water up to 60 degrees from the vertical (rain)
IP44	protected against ingress of solid bodies greater than 1mm (wire) protected against water splashed from all directions
IP54	protected against limited ingress of dust (wet rooms/covered outdoor areas) protected against water splashed from all directions
IP65	protected against ingress of dust protected against jets of water
IP66	protected against ingress of dust protected against powerful jets of water or heavy seas
IP67	protected against ingress of dust protected against immersion of water between 15cm - 1m for 30 minutes
IP68	protected against ingress of dust protected against immersion of water under pressure for long periods

IK RATING

above the surface)

IK02	above the surface)
IK03	protected against 0.35 joules impact (equivalent to 0.25kg mass dropped from 140mm above the surface)
IK04	protected against 0.5 joules impact (equivalent to 0.25kg mass dropped from 200mm above the surface)
IK05	protected against 0.7 joules impact (equivalent to 0.25kg mass dropped from 280mm above the surface)
IKO6	protected against 1 joules impact (equivalent to 0.25kg mass dropped from 400mm above the surface)
IK07	protected against 2 joules impact (equivalent to 0.5kg mass dropped from 400mm above the surface) $$
IKOB	protected against 5 joules impact (equivalent to 1.7kg mass dropped from 300mm above the surface)
IK09	protected against 10 joules impact (equivalent to 5.0kg mass dropped from 200mm above the surface)

protected against 20 joules impact (equivalent to 5.0kg mass dropped from 400mm above the surface)

protected against 0.14 joules impact (equivalent to 0.25kg mass dropped from 56mm

protected against 0.2 joules impact (equivalent to 0.25kg mass dropped from 80mm